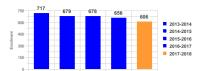
This dashboard requires a **School Name** be selected before clicking on 'Go'. Please select or change the School Name using the dropdown list and hit **Go** to display the refreshed data.

About this Page

17 - Enrico Fermi Principal Caterina Leone-Mannino 158 ORCHARD ST 261600010017 Grades:PreK-8 (Priority) (In Receivership) School Name 17 - Enrico Fermi



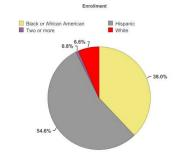
Enrollment Trend BEDS Day Enrollment Trend



Enrollment by Student Classification

Status	Female	Male	Female	Male
General Education	272	246	52.5%	47.5%
Students with Disabilities	28	60	31.8%	68.2%
Economically Disadvantaged	285	293	49.3%	50.7%
English Language Leamers	74	95	43.8%	56.2%
Students in Bilingual Programs	104	123	45.8%	54.2%
All Students	300	306	49.5%	50.5%

Enrollment by Demographics



% Enrolled 38.0% 54.6% 0.8% 6.6% 100.0% White Grand Total

Enrollment by Grade Level



Enrollment by ELL Current Level of Service

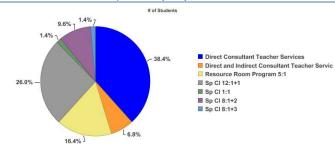



Enrollment by Primary SWD Services


Average Daily Attendance

Yearly Campus Avg Daily Attendance Compared to District Avg Daily Attendance

Campus Enrollment by Primary SWD Services



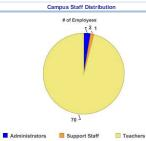


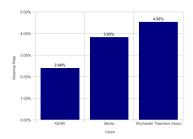


2017-2018 SWD Level Of Service Direct Consultant Teacher Services Direct and Indirect Consultant Teacher Servic Resource Room Program 5:1 Sp C112:1+1 Sp C11:1 Sp C18:1+2 Sp C18:1+3

Staff Distribution

Staff Absence					
	Union	# of Employees	Total # of Hours Absent	Standard Hours	Absence Rate
	ASAR	2	96.00	4000.00	2.40%
	Bente	1	76.50	2000.00	3.83%
	Rochester Teachers Assoc	70	5281.50	116830.00	4.52%






NYS Test Results



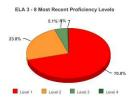
	2013-2014	2014-2015	2015-2016	2016-2017
Item Name	% 3-4	% 3-4	% 3-4	% 3-4
Grade 3 ELA	3.2%	4.3%	4.5%	7.4%
Grade 4 ELA	2.5%	5.6%	1.7%	19.0%
Grade 5 ELA	1.5%	2.7%	2.5%	2.1%
Grade 6 ELA	0.0%	0.0%	0.0%	1.5%
Grade 7 ELA	0.0%	1.5%	0.0%	1.5%
Grade 8 ELA	1.7%	0.0%	3.3%	5.4%
Total	1.6%	2.7%	1.9%	5.4%

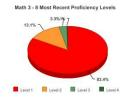


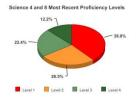
School real Description						
	2013-2014	2014-2015	2015-2016	2016-2017		
tem Name	% 3-4	% 3-4	% 3-4	% 3-4		
Grade 3 Math	8.2%	6.1%	6.4%	5.2%		
Grade 4 Math	5.6%	4.3%	5.1%	14.3%		
Grade 5 Math	2.9%	2.6%	3.7%	2.1%		
Grade 6 Math	2.6%	0.0%	0.0%	1.6%		
Grade 7 Math	0.0%	1.4%	0.0%	1.4%		
Grade 8 Math	0.0%	0.0%	1.6%	0.0%		
Total	3.7%	2.6%	2.7%	3.6%		



	2013-2014	2014-2015	2015-2016	2016-2017
Item Name	% 3-4	% 3-4	% 3-4	% 3-4
Grade 4 Sci: Scale	56.8%	59.8%	52.5%	72.7%
Grade 8 Sci: Scale	8.2%	8.2%	17.7%	3.7%
Total	36.9%	42.5%	35.0%	34.7%







Additional School Information Receives SIG Grant

Rochester City School District – 131 W. Broad Street – Rochester, NY 14614						
Refreshed as of Monday - 06-11-2018						
	RCSDK12.org Home	SharePoint Applications	Release Notes	Knowledge Base	DATA.NYSED.gov Home	